Scotiabank

GLOBAL ECONOMICS

LATAM DAILY

July 8, 2022

Contributors

Guillermo Arbe, Head Economist, Peru +51.1.211.6052 (Peru) guillermo.arbe@scotiabank.com.pe

Sergio Olarte, Head Economist, Colombia +57.1.745.6300 Ext. 9166 (Colombia) sergio.olarte@scotiabankcolpatria.com

Jorge Selaive, Head Economist, Chile +56.2.2619.5435 (Chile) jorge.selaive@scotiabank.cl

Eduardo Suárez, VP, Latin America Economics +52.55.9179.5174 (Mexico) esuarezm@scotiabank.com.mx

TODAY'S CONTRIBUTORS:

Anibal Alarcón, Senior Economist +56.2.2619.5465 (Chile) anibal.alarcon@scotiabank.cl

Waldo Riveras, Senior Economist +56.2.2619.5465 (Chile) waldo.riveras@scotiabank.cl

Miguel Saldaña, Economist +52.55.5123.0000 (Mexico) msaldanab@scotiabank.com.mx

Mario Guerrero, Deputy Head Economist +51.1.211.6000 Ext. 16557 (Peru) mario.guerrero@scotiabank.com.pe

Latam Daily: Inflation in Chile and Mexico; Mexico's Autos; Peru's BCRP Hikes

- Chile: June CPI of 0.9% m/m (12.5% y/y) defers inflation inflection
- Mexico: Inflation continues to rise in June in line with consensus; auto sector's June results
- Peru: BCRP raises policy rate and maintains hawkish stance

CHILE: JUNE CPI OF 0.9% M/M (12.5% Y/Y) DEFERS INFLATION INFLECTION

July CPI will reflect recent CLP depreciation; we expect 100 bps rise in the benchmark rate next week, up to 10%

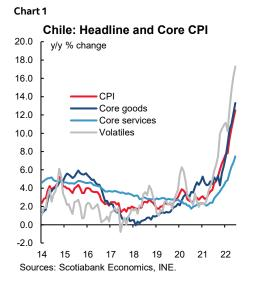
On Friday, July 8, the statistical agency (INE) released July's CPI, which rose 0.93% m/m (12.5% y/y), below consensus (1.1%), but close to Scotiabank's projection of 1.0% (chart 1).

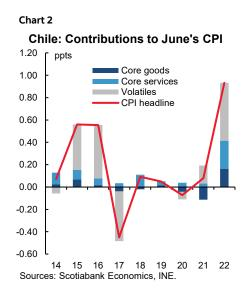
While the outcome represents the first downward surprise with respect to expectations priced into asset prices, given the recent depreciation of the Chilean peso (CLP), according to our estimates, it will probably be followed in July by a CPI reading of around 1% m/m.

Year-over-year inflation will only peak in August, when it is likely to reach 14%, with the result released just days after the referendum to approve or reject the new constitution (on September 4).

By components, the June increase is largely explained by the contribution of volatile items (chart 2). As we anticipated, food and transportation were the main contributors to the m/m inflation.

The diffusion of price increases within the basket fell to 56%, still above its historical range. In accordance with seasonality, diffusion registered its lowest level of the year in June, which was accompanied by lower inflation than in previous months, both in goods and services. The diffusion of non-volatile goods prices increases fell, though it remains at the top of its historical range. After re-accelerating in May, the number of products with m/m price increases represented 57% of the total, mainly owing to the drop in diffusion within the clothing and footwear category, which was also accompanied by larger falls in these prices. These effects could reflect the lower demand that this sector is facing, which led to lower real sales in May. In contrast, the diffusion of services (without volatile elements) increased in line with seasonality, remaining above historical levels. Overall, 62% of these services experienced m/m price increases, reflecting adjustments in the prices of food, transportation, recreation, and financial services, among others.





Visit our website at <u>secotiabank.com/economics</u> | Follow us on Twitter at <u>secotiabank.com/economics@scotiabank.com</u>

July 8, 2022

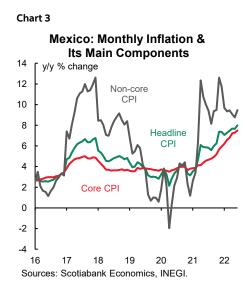
June's inflation does not represent an inflationary surprise relative the BCCh's baseline scenario. However, the recent depreciation of the CLP could inject around one percentage point more inflation in the next 6 to 12 months given its multilateral origin. Moreover, although a slowdown in consumption has been observed, May GDP growth was above its implicit projection in the June Monetary Policy Report, suggesting a somewhat less pronounced closing of the activity gap than expected. In this context and given the recent depreciation of CLP against other currencies, we expect the BCCh to increase the policy rate 100 bps next week, maintaining the short-term restrictive tone, but mapping out an interest rate corridor that would allow for more pronounced cuts towards 2023, given the lower external impulse and deterioration of the terms of trade. Consistent with this scenario, we now project a 1% GDP contraction by 2023.

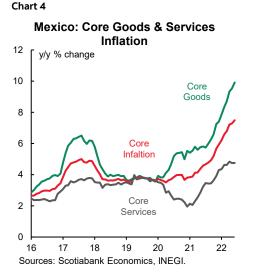
- Jorge Selaive, Anibal Alarcón, & Waldo Riveras

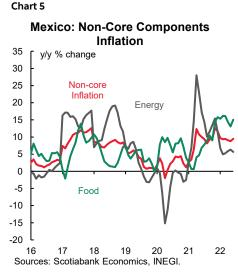
MEXICO: INFLATION CONTINUES TO RISE IN JUNE IN LINE WITH CONSENSUS; AUTO SECTOR'S JUNE RESULTS

I. Inflation continues to rise in June in line with consensus

According to INEGI, inflation in June kept to its upward trend, coming in at 7.99% y/y (7.65% previously) in line with consensus (7.98%), its highest level since 2001 (chart 3). Core inflation also edged up (chart 4), to 7.49% y/y from 7.28% previously (slightly below 7.54% consensus), with increases in both the merchandise item (9.91% compared to 9.53% previously), and in services (4.76% compared to 4.74% previously). Non-core inflation likewise accelerated in June (chart 5), from 8.77% to 9.47% y/y, with increases in food prices (15.02% y/y from 13.24%), and a slight moderation in energy and government tariffs (from 5.44% to 5.22%.







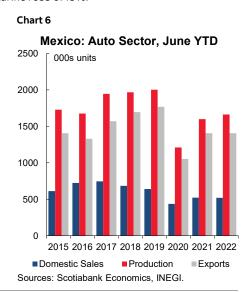
On a monthly basis, headline inflation increased to 0.84% m/m from 0.18% m/m previously, slightly beating the consensus of 0.81%. Core inflation also increased 0.77% m/m from 0.59% m/m previously (below consensus 0.79%) with upsurges in merchandises (1.0%), and services (0.50%). Non-core items rose 1.07% m/m with surges in food (1.76%), while energy and government tariffs rose 0.49%.

Recent surveys reveal that end of year inflation forecasts have further deteriorated. In particular, the Citibanamex Survey results again showed upward revisions for 2022 and 2023, now at 7.55% and 4.55% for headline inflation, respectively, and 7.05% and 4.33% for core inflation. We maintain our outlook for an additional 75 bps hike at Banxico's August meeting, and 50 bps hikes at subsequent meetings during the year, raising the policy rate to 10.00% by end of 2022, with upside risks depending on the persistence of inflation and the pace of hikes at the Fed and other central banks.

II. Auto sector's June results

Domestic <u>auto</u> sales moderated in June from 5.2% y/y in May to 1.9%, with 90,368 units sold in the month (chart 6). Auto production also moderated, from 15.2% y/y to 6.0%, with 285,318 units assembled. In contrast, exports accelerated marginally, from 1.1% y/y to 1.4%, with 237,674 units exported.

In the January–June period, domestic sales showed a cumulative annual decline of -0.4% YTD, at similar levels to those observed in 2014, with 518,424 units sold, while production advanced



Global Economics 2

July 8, 2022

3.9% y/y, with 1,66,346 units produced (also close to 2014 numbers). Meanwhile, exports showed no annual cumulative gains on year-to-date basis (0.0%), with 1,404,595 units.

Going forward, we maintain an outlook of moderate advances in the industry as supply chain disruptions related to covid and the conflict in Ukraine begin to normalize. In this regard, bottlenecks are expected to gradually disappear over the year, though risks of new disruptive developments remain. Furthermore, on the demand side, with tight domestic and foreign inventories, sales recovery are expected as production recovers. Significant downside risks remain in domestic and foreign sales, however, owing to rising prices and higher interest rates, both in Mexico and in its trading partners, as well as a deceleration in overall economic activity.

-Miguel Saldaña

PERU: BCRP RAISES POLICY RATE AND MAINTAINS STANCE HAWKISH

The Board of Peru's central bank (BCRP) raised its key interest rate by 50bps to 6.00% on Thursday, July 7, in line with the market consensus (Bloomberg). The likelihood of a hike of this sizeincreased after the results of June's inflation (the highest for the month of June in 29 years), with Scotiabank's forecast initially contemplating an increase of 25bps.

The rise in inflation in June (8.8% y/y) spilled over to inflation expectations, which jumped from 4.89% in May to 5.35% in June. Expectations have now been above the inflation target range for 12 consecutive months, a material consideration for the BCRP's policy rate decision. The central bank, like us, also considers the possibility that inflation may have peaked in June, but maintained a hawkish stance in the statement accompanying the rate decision, emphasizing the global nature of inflation and that it is significantly higher than the inflation targets of central banks, in both advanced economies and in the Latam region.

Following this decision, we will be revising our policy rate forecast upwards. We continue to believe a pause in the rate hike cycle is likely, but any pause would be conditional on the reversal of inflationary expectations. Recent corrections in international prices make it likely that this will happen, though we assume that the central bank will wait for clear evidence of easing price pressures. The key will be the speed at which inflation expectations moderate.

The BCRP statement considers that the downward path of year-on-year inflation will begin this July, reflecting a moderation of international food and energy prices and an economy still below its potential level. We agree with that assessment, to which we add the moderating influence of statistical base effects. The BCRP maintained its expectation that inflation will return to the target in 2Q-2023 and 3Q-2023, for the fourth consecutive month.

The increase in inflation expectations was slightly less than the 50bp jump in the policy rate, so the real rate went from 0.61% to 0.65%, maintaining the direction of monetary normalization. Despite this, the monetary policy stance remains expansionary, as the real policy rate is below the real neutral rate of 1.5% (chart 7).

In its statement, the BCRP reiterated that it will remain attentive to new information on inflation expectations and the evolution of economic activity, indicating that it is prepared to consider additional measures to ensure that inflation returns to the range goal. This wording suggests that the BCRP could evaluate an additional increase in the reference rate at its meeting on August 11. That said, to the extent that we expect inflation to peak in June, we see the BCRP possibly moderating the pace of monetary policy normalization, conditional on inflation expectations reversing.

Peru: Nominal, Real and Neutral **BCRP's interest rate** 7 6 5 **Nominal rate** 4 3 Neutral real rate 2 1 0 -1 -2 Real rate -3

10 11 12 13 14 15 16 17 18 19 20 21 22

Sources: Scotiabank Economics, BCRP,

Chart 8

Chart 7

Peru: M3 vs. Loan Growth 40 v/v % change 35 M3 30 25 20 15 10 5 0 -5 -10 10 11 12 13 14 15 16 17 18 19 20 21 22 Sources: Scotiabank Economics BCRP

On the quantitative side, the growth of the quantity of money (M2) remained in negative territory (-1.8% y/y in May) for the sixth consecutive month, although the rate of decline has moderated in the last two readings, which could reflect greater comfort of the central bank with the current level of liquidity (chart 8). Loan growth maintained its dynamism in May, with a nominal rate of over 6% y/y for the fifth consecutive month.

-Mario Guerrero

Global Economics

July 8, 2022

This report has been prepared by Scotiabank Economics as a resource for the clients of Scotiabank. Opinions, estimates and projections contained herein are our own as of the date hereof and are subject to change without notice. The information and opinions contained herein have been compiled or arrived at from sources believed reliable but no representation or warranty, express or implied, is made as to their accuracy or completeness. Neither Scotiabank nor any of its officers, directors, partners, employees or affiliates accepts any liability whatsoever for any direct or consequential loss arising from any use of this report or its contents.

These reports are provided to you for informational purposes only. This report is not, and is not constructed as, an offer to sell or solicitation of any offer to buy any financial instrument, nor shall this report be construed as an opinion as to whether you should enter into any swap or trading strategy involving a swap or any other transaction. The information contained in this report is not intended to be, and does not constitute, a recommendation of a swap or trading strategy involving a swap within the meaning of U.S. Commodity Futures Trading Commission Regulation 23.434 and Appendix A thereto. This material is not intended to be individually tailored to your needs or characteristics and should not be viewed as a "call to action" or suggestion that you enter into a swap or trading strategy involving a swap or any other transaction. Scotiabank may engage in transactions in a manner inconsistent with the views discussed this report and may have positions, or be in the process of acquiring or disposing of positions, referred to in this report.

Scotiabank, its affiliates and any of their respective officers, directors and employees may from time to time take positions in currencies, act as managers, co-managers or underwriters of a public offering or act as principals or agents, deal in, own or act as market makers or advisors, brokers or commercial and/or investment bankers in relation to securities or related derivatives. As a result of these actions, Scotiabank may receive remuneration. All Scotiabank products and services are subject to the terms of applicable agreements and local regulations. Officers, directors and employees of Scotiabank and its affiliates may serve as directors of corporations.

Any securities discussed in this report may not be suitable for all investors. Scotiabank recommends that investors independently evaluate any issuer and security discussed in this report, and consult with any advisors they deem necessary prior to making any investment.

This report and all information, opinions and conclusions contained in it are protected by copyright. This information may not be reproduced without the prior express written consent of Scotiabank.

™ Trademark of The Bank of Nova Scotia. Used under license, where applicable.

Scotiabank, together with "Global Banking and Markets", is a marketing name for the global corporate and investment banking and capital markets businesses of The Bank of Nova Scotia and certain of its affiliates in the countries where they operate, including; Scotiabank Europe plc; Scotiabank (Ireland) Designated Activity Company; Scotiabank Inverlat S.A., Institución de Banca Múltiple, Grupo Financiero Scotiabank Inverlat, Scotia Inverlat Derivados S.A. de C.V. – all members of the Scotiabank group and authorized users of the Scotiabank mark. The Bank of Nova Scotia is incorporated in Canada with limited liability and is authorised and regulated by the Office of the Superintendent of Financial Institutions Canada. The Bank of Nova Scotia is authorized by the UK Prudential Regulation Authority and is subject to regulation by the UK Financial Conduct Authority and limited regulation by the UK Prudential Regulation Authority are available from us on request. Scotiabank Europe plc is authorized by the UK Prudential Regulation Authority and regulated by the UK Financial Conduct Authority and Regulation Authority.

Scotiabank Inverlat, S.A., Scotia Inverlat Casa de Bolsa, S.A. de C.V., Grupo Financiero Scotiabank Inverlat, and Scotia Inverlat Derivados, S.A. de C.V., are each authorized and regulated by the Mexican financial authorities.

Not all products and services are offered in all jurisdictions. Services described are available in jurisdictions where permitted by law.

Global Economics 4