Scotiabank

GLOBAL ECONOMICS

LATAM DAILY

February 28, 2023

Contributors

Juan Manuel Herrera

Senior Economist/Strategist Scotiabank GBM +44.207.826.5654 juanmanuel.herrera@scotiabank.com

Guillermo Arbe, Head Economist, Peru +51.1.211.6052 (Peru) guillermo.arbe@scotiabank.com.pe

Sergio Olarte, Head Economist, Colombia +57.1.745.6300 Ext. 9166 (Colombia) sergio.olarte@scotiabankcolpatria.com

Jorge Selaive, Head Economist, Chile +56.2.2619.5435 (Chile) jorge.selaive@scotiabank.cl

Eduardo Suárez, VP, Latin America Economics +52.55.9179.5174 (Mexico) esuarezm@scotiabank.com.mx

TODAY'S CONTRIBUTORS:

Aníbal Alarcón, Senior Economist +56.2.2619.5465 (Chile) <u>anibal.alarcon@scotiabank.cl</u>

Miguel Saldaña, Economist +52.55.5123.1718 (Mexico) msaldanab@scotiabank.com.mx

Mario Guerrero, Deputy Head Economist +51.1.211.6000 Ext. 16557 (Peru) mario.guerrero@scotiabank.com.pe

Latam Daily: Peru Inflation Preview; Colombian Unemployment Surprises Higher

- Chile: Unemployment rate rises to 8%, despite job creation
- Mexico: Economic activity moderated in Q4, but data were revised slightly higher
- Peru: Inflation will near 8.8% peak in February

Markets have taken on a more positive feel in the past few hours, with US equity futures flipping into minor gains and the USD trending lower ahead of Americas trading hours. Overnight developments were limited to stronger than expected inflation in France and Spain that triggered higher bond yields across the major economies. Crude oil is also tracking a solid gain of 1.5% on the day, though remains on track to close February with a fourth consecutive monthly decline (down 2.5%); metals prices are firmer on the day with copper attempting to reverse Friday's drop while iron ore is only retracing a fraction of Friday/Monday losses.

The drive higher in US rates is only lingering negatively on the JPY while the rest of the majors FX complex is following the improvement in risk sentiment in recent hours—notably the MXN which is trading just shy of yesterday's high, at writing, as it extends its outperformance to a \sim 6.5% gain year-to-date. Political risks around AMLO's electoral reform have had no major impact on Mexican assets, partly as the final bill was a watered-down version of initial proposals, nor have public demonstrations of opposition as the President's position faces no noteworthy risk.

Data in the Latam region released this morning was mixed. Colombian unemployment in the 13 largest cities and metro areas recorded a larger than expected increase for January, coming in at 14.5% vs a median forecast of 14.0% and only a touch lower than January 2022's rate of 14.8%—albeit with a higher participation rate (65.5% vs 64.5%). On the other hand, the jobless rate showed a larger reduction at the national level, at 13.7% against last January's 14.6%. Still, the print missed economists' expectations and may reflect more pronounced weakness in the economy that sees BanRep hike one last time, by 25bps, at its March 31 meeting.

On Colombia risks, Petro's health reform plans remain a point of contention between the executive and legislative branch that we continue to monitor for risks to the country's assets. A leaked letter to media yesterday showed that even the country's agriculture, education, and finance ministers expressed their concern to the country's health minister about higher fiscal costs not considered by the reform bill. Petro made three changes to his cabinet yesterday, replacing Education Minister Gaviria (as well as the culture and sports ministers) who, as noted above, opposed his plans.

Chilean industry activity data showed an unexpected increase in industrial production (+0.5% y/y vs -0.1% consensus) and a smaller decline in manufacturing output (-1.6% vs -3.6% expected) against a slightly larger than expected drop in retail sales (-10.4% vs -10.2%). It is the latter that the central bank will focus on as continued weakness in consumption should eventually prompt fast policy rate reductions in the country, as our economists expect.

—Juan Manuel Herrera

February 28, 2023

CHILE: UNEMPLOYMENT RATE RISES TO 8%, DESPITE JOB CREATION

A positive start to the year associated with public spending execution does not ensure dynamism in the coming months.

Yesterday, the statistical agency (INE) released unemployment date for the quarter ending in January 2023, with the jobless rate rising to 8% (see our *Latam Daily*). Despite the positive job creation figures, we are cautious about the economic dynamism observed in recent months.

Formal job creation boosted the labour market in January, which could continue to be associated with strong execution of the fiscal budget. Fiscal figures for December 2022 confirmed that public spending showed a higher-than-seasonal increase in its execution pace, which coincided with the rebound in formal employment. Although the January figures

Chart 1

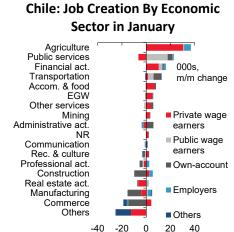
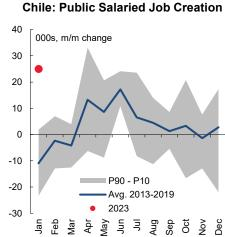


Chart 2



Sources: Scotiabank Economics, INE.

Sources: Scotiabank Economics, INE

have not yet been published, it is expected that the execution pace solidly kicked off 2023, which would have had a positive impact on the labour market.

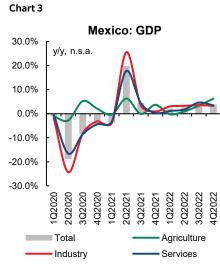
In line with this, a high creation of public salaried employment is observed, which exceeds the seasonal expectations for the month. This greater strength in public employment is concentrated in the public administration sector, but also in health and transportation (charts 1 and 2). The economy is going through a phase of weakness that could have negative repercussions on the labour market in the coming months. Private investment will fall this year, while the execution of public investment will continue to face difficulties in the materialization of spending. In the context of a rebound in the labour force, this could translate into new increases in the unemployment rate, associated with a possibly lower dynamism of employment in the months ahead.

—Aníbal Alarcón

MEXICO: ECONOMIC ACTIVITY MODERATED IN Q4, BUT DATA WERE REVISED SLIGHTLY HIGHER

GDP figures for Q4 2022 were revised slightly higher, to 3.6% y/y (vs 3.5% preliminary, 4.4% in Q3, chart 3). By sector (table 1), industry decelerated to 3.2% y/y (3.5% previously), owing to a slower pace in manufacturing 4.2% (7.3% previously). Services sector growth moderated to 3.5% y/y (4.7% previously), highlighting weakness in wholesale trade at 4.4% (9.5% previously), retail trade at 1.5% (4.9% previously), and services related to temporary accommodation at 9.6% (18.9% previously). The primary sector accelerated to a 6.3% y/y expansion from 3.3% previously. In its seasonally adjusted quarterly comparison, GDP decelerated to 0.5% q/q from 0.9% previously. By sectors, industrial activity slightly moderated to 0.5% (0.6% previously), services to 0.1% (1.0% previously) and the primary sector to 2.0% (3.2% previously).

Thus, in 2022, GDP grew 3.1% q/q in seasonally adjusted terms. Looking ahead, economic activity is expected to remain somewhat positive, although moderate, in line with a stronger than expected pace in US. In this sense, inflationary pressures could remain, as both merchandise and services items in the core basket face some stickiness in line with gains in consumption that represented the main contribution to the recovery in demand last year.



Sources: Scotiabank Economics, INEGI.

Global Economics 2

February 28, 2023

GDP			Annual % Change, N.S.A.			Quarterly % Change, S.A.		
	%	4Q-21	1Q-22	2Q-22	3Q-22	4Q-22	3Q-22	4Q-22
GDP	100.0	1.0	1.9	2.4	4.4	3.6	0.9	0.6
Primary sector	4.1	3.7	-0.2	1.0	3.3	6.3	3.2	2.
Industrial activity	27.7	0.9	3.0	3.3	3.5	3.2	0.6	0.
Mining	4.5	-0.4	1.4	-0.1	-0.9	0.3	-1.4	1.3
Utilities	1.2	-17.7	1.2	4.1	4.9	3.9	-0.1	0.
Construction	6.0	3.5	1.3	8.0	-3.1	2.6	-0.5	2.
Manufacturing	16.1	2.1	4.3	5.1	7.3	4.2	1.9	-0.
Services	63.6	0.3	1.1	1.8	4.7	3.5	1.0	0.
Wholesale trade	9.1	4.5	5.9	7.8	9.7	4.4	2.1	-1.
Retail trade	10.2	4.7	3.9	6.4	4.9	1.5	0.3	-1.
Transport & storage	6.7	15.2	14.3	12.0	12.9	7.0	1.3	0.
Information & communication	3.5	2.8	22.6	18.0	6.2	5.4	-5.1	-0.
Financial & insurance	4.7	0.3	2.2	0.9	1.8	4.7	0.7	0.
Real estate	11.4	2.2	1.1	1.7	2.3	2.9	1.0	0.
Professional & scientific	2.0	4.5	7.6	11.5	6.9	-2.0	-3.1	-4.
Corporate	8.0	13.3	8.7	11.5	10.8	10.5	4.5	2.
Business support	0.9	-71.2	-73.7	-71.4	-39.7	-19.3	-5.0	- 9.
Education	3.8	1.3	2.9	-0.9	3.5	3.6	2.4	0.
Health	2.2	1.2	3.2	4.2	1.6	1.4	-1.8	-0.
Recreational	0.5	45.3	47.1	71.3	46.5	38.7	-5.0	5.
Accommodation & restaurants	2.1	50.2	50.6	34.7	18.9	9.6	-0.6	0.
Others	1.8	7.9	6.2	1.9	1.5	1.3	5.1	-0.
Government	3.8	-0.9	-0.8	-2.3	1.3	3.5	1.9	1.

-Miguel Saldaña

PERU: INFLATION WILL NEAR 8.8% PEAK IN FEBRUARY

We expect inflation in February to be close to 0.48% m/m, higher than that of January (0.23% m/m) and that of February 2022 (0.31% m/m), resulting in a year-on-year rate close to the peak of 8.8% posted in June 2022.

According to the monitoring of key prices that we carry out, we see a moderation in the prices of perishable foods, in line with the reduced intensity of social unrest seen in February. Lower inflation would have been a clear result of this were it not for poultry prices, with an increase of more than 10% on average and a high weighting in the basic food basket. Likewise, we observed increases in local fuel prices, which offset the reduction in electricity rates. Core inflation is seen around 0.3% m/m, translating into a stable 5.8% y/y gain.

February should be the last month with high year-on-year inflation since starting in March, both the central bank and us expect a decline in the path of inflation due to a high statistical base of comparison (inflation in March 2022 was unusually high at 1.48% m/m) and the moderation of international commodity prices in recent weeks. The BCRP brought forward the pause in its tightening cycle in February and, due to its concern about a weaker economic performance, we anticipate that it will hold its benchmark interest rate unchanged at its meeting on March 9.

-Mario Guerrero

Global Economics 3

February 28, 2023

This report has been prepared by Scotiabank Economics as a resource for the clients of Scotiabank. Opinions, estimates and projections contained herein are our own as of the date hereof and are subject to change without notice. The information and opinions contained herein have been compiled or arrived at from sources believed reliable but no representation or warranty, express or implied, is made as to their accuracy or completeness. Neither Scotiabank nor any of its officers, directors, partners, employees or affiliates accepts any liability whatsoever for any direct or consequential loss arising from any use of this report or its contents.

These reports are provided to you for informational purposes only. This report is not, and is not constructed as, an offer to sell or solicitation of any offer to buy any financial instrument, nor shall this report be construed as an opinion as to whether you should enter into any swap or trading strategy involving a swap or any other transaction. The information contained in this report is not intended to be, and does not constitute, a recommendation of a swap or trading strategy involving a swap within the meaning of U.S. Commodity Futures Trading Commission Regulation 23.434 and Appendix A thereto. This material is not intended to be individually tailored to your needs or characteristics and should not be viewed as a "call to action" or suggestion that you enter into a swap or trading strategy involving a swap or any other transaction. Scotiabank may engage in transactions in a manner inconsistent with the views discussed this report and may have positions, or be in the process of acquiring or disposing of positions, referred to in this report.

Scotiabank, its affiliates and any of their respective officers, directors and employees may from time to time take positions in currencies, act as managers, co-managers or underwriters of a public offering or act as principals or agents, deal in, own or act as market makers or advisors, brokers or commercial and/or investment bankers in relation to securities or related derivatives. As a result of these actions, Scotiabank may receive remuneration. All Scotiabank products and services are subject to the terms of applicable agreements and local regulations. Officers, directors and employees of Scotiabank and its affiliates may serve as directors of corporations.

Any securities discussed in this report may not be suitable for all investors. Scotiabank recommends that investors independently evaluate any issuer and security discussed in this report, and consult with any advisors they deem necessary prior to making any investment.

This report and all information, opinions and conclusions contained in it are protected by copyright. This information may not be reproduced without the prior express written consent of Scotiabank.

™ Trademark of The Bank of Nova Scotia. Used under license, where applicable.

Scotiabank, together with "Global Banking and Markets", is a marketing name for the global corporate and investment banking and capital markets businesses of The Bank of Nova Scotia and certain of its affiliates in the countries where they operate, including; Scotiabank Europe plc; Scotiabank (Ireland) Designated Activity Company; Scotiabank Inverlat S.A., Institución de Banca Múltiple, Grupo Financiero Scotiabank Inverlat, Scotia Inverlat Derivados S.A. de C.V. – all members of the Scotiabank group and authorized users of the Scotiabank mark. The Bank of Nova Scotia is incorporated in Canada with limited liability and is authorised and regulated by the Office of the Superintendent of Financial Institutions Canada. The Bank of Nova Scotia is authorized by the UK Prudential Regulation Authority and is subject to regulation by the UK Financial Conduct Authority and limited regulation by the UK Prudential Regulation Authority are available from us on request. Scotiabank Europe plc is authorized by the UK Prudential Regulation Authority and regulated by the UK Financial Conduct Authority and Regulation Authority.

Scotiabank Inverlat, S.A., Scotia Inverlat Casa de Bolsa, S.A. de C.V., Grupo Financiero Scotiabank Inverlat, and Scotia Inverlat Derivados, S.A. de C.V., are each authorized and regulated by the Mexican financial authorities.

Not all products and services are offered in all jurisdictions. Services described are available in jurisdictions where permitted by law.

Global Economics 4